# Presc-lite Life Safety Products

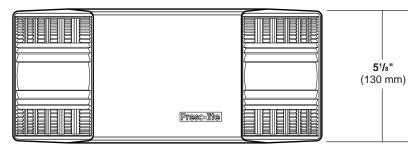


# **EMAX**<sup>™</sup>

12W

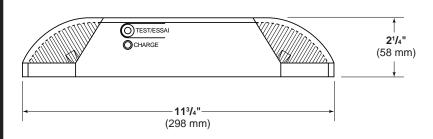
Type: \_\_\_\_\_

**Emergency Lighting Unit** 






Models available in black finish



The snap-together design of the injection molded housing and many other labor saving features make EMAX truly "contractor friendly." EMAX's aesthetic design incorporates a contemporary low

profile appearance which facilitates its use in limited space, complementing today's interiors. A 6-volt premium grade sealed lead-calcium battery ensures maximum performance.



# **Standard Features**

- · Easy to install
- Sleek, low profile design meets Americans with Disabilities Act (ADA) specifications
- · High impact, UV stabilized white thermoplastic housing
- 6 volt, T-5 incandescent lamps
- Acrylic fresnel lens provides a focused beam pattern
- · Adjustable lamp sockets
- · Maintenance-free, lead-acid battery
- Universal 120/277VAC operation
- Fully automatic, temperature-compensated, solid-state charger
- Reverse polarity, short circuit and brownout protection
- AC lockout
- Low-voltage battery disconnect
- · Test switch and AC-On light
- Temperature range: 20°C to 30°C (68°F to 86°F)

# **Code Compliance**

- UL924 Listed
- NFPA 101/NEC

# **Model Numbers**

**EMAX** (6V, 12W - 120/277V)

**Options** (Add suffix to catalog number)

-BL Black Housing

**-ECS** Auxiliary 2-conductor AC line cord (120VAC)

**-EV1** Voltmeter

**-6H** 6 Watt Halogen Lamps

**Accessories** (Order Separately)

VRS Vandal Resistant Shield

WGLZ Wire guard





#### Construction

Unit and Lamp Housings: Unit housing, back plate, lamp

housings constructed of flame-rated, UV stable

thermoplastic

Finish: Textured white or black finish

#### Illumination

Lamp Type: Incandescent wedge base type

Lamp Voltage: 6 volts Lamp Wattage: 5.4 watts Rated lamp life: 100 hours

# **Light Source**

The unit is furnished standard with two 6 volt, 5.4 watt incandescent T-5 wedge base lamps. Adjustable lamp socket allows for maximum control of light distribution. Acrylic fresnel lenses provide a more focused beam pattern, generating more light at a greater distance than conventional lenses.

#### Installation

Unit Wall Mounting: The unit back plate provides a universal knockout pattern for mounting to outlet box. Keyholes are als provided for securing unit housing to wall surface. A single knockout is provided on top of housing for surface wiring connection. Unit back plate mounts to 31/2", 4" octagon, or 4" square outlet boxes and standard plaster rings. A built-in quick connect AC plug in the back plate makes all AC connections when the unit is plugged in. Molded-in latches allow the unit to securely attach to the back plate without need for additional screws.

**Wiring:** Built-in quick connect "AC" plug eliminates unnecessary wire connections.

#### **Operating Temperature Range**

EMAX model: 20°C to 30°C (68°F to 86°F)

#### **Electronics**

**Input:** 120/277VAC, 60 Hz. (standard)

Charger: Constant voltage, current limited, temperature

compensated type **Transfer:** Solid-state design

**Built-in Protection:** Short circuit, reverse polarity, AC lockout, transformer isolation and low battery voltage disconnect,

Battery Recharge Cycle: Per UL time standards

**Test Means:** Integral test switch **Indicators:** LED AC-On indicator

## **Battery**

Type: Maintenance-free, lead-acid

## **Power Consumption**

**120VAC:** 6.0 watts **277VAC:** 6.0 watts

# Compliances

UL 924 NFPA-101

# Warranty

Unit and Electronics: 3 years full

Battery: 1 year full, 5 years pro-rata (6 years total)

Batteries must be placed in service or recharged within nine (9) months from factory shipment date. This warranty only applies when the product is used as intended. Any abuse or misuse contrary to normal installation or operation shall void this warranty.

# Suggested Specifications

Self-contained emergency lighting unit shall be Model constructed entirely of flame-rated thermoplastic in textured (white)(black) finish. A universal mounting plate shall allow fast, easy wall installation to 4" square or 31/2" and 4" octagon outlet boxes as well as standard plaster rings. A built-in quick connect AC plug in the back plate will make all AC connections when the unit is plugged in. Molded-in latches will allow the unit to securely attach to the back plate without need for additional screws. A universal transformer shall allow operation from 120 or 277VAC, 60 Hz sources. Lamp housings shall be fully directional. Emergency illumination shall be provided by two 6 volt, 5.4 watt T-5 incandescent lamps and shall be positioned on adjustable sockets to allow for the control of upward and downward light distribution. Emergency power source shall be a fully rechargeable, maintenance-free, lead-acid battery. Electronics shall include a solid state charger with regulated charge voltage, current limitation, temperature compensation, and short circuit protection. A low voltage disconnect and AC lockout will also be included in the electronics. During normal operation, the unit's charging circuit will maintain the battery at full capacity. Upon interruption of normal AC power, the unit shall automatically switch the emergency lighting load to the battery. Emergency power will be provided for a minimum of 90 minutes. During emergency operation, the battery shall be protected from deep discharge by a low-voltage battery disconnect circuit. Upon return of normal utility power the unit shall begin a recharge cycle. The charger will bring the battery to full capacity within acceptable UL time standards. A manual test switch will allow a user-activated test at any time.

#### **Product Selector Guide**

	Electrical									
Base Catalog Number	Output Volts	Output Watts 1.5 2 3 4				AC Input			Standard	Pomoto
			Hours	Hours	Hours	Volts	Amps	Watts		Capability
EMAX	6	12				120	.05	6.0	- 5.4W	No
						277	.02	6.0		

Code requirements.

