# **INDRHLED16**

## LED NEMA4X/NSF REMOTE HEAD















## **ILLUMINATION**

 Two fully adjustable, ultra bright 3.3 watt high performance MR-16 base LED lamp heads for optimized center-to-center spacing.

### **ELECTRICAL**

 Powered from low voltage 6V/12V DC power source with low voltage wiring (not provided).

### **MOUNTING**

- Universal knockout pattern on back provided with gasket for watertight seal for back mount.
- Distane of maximum run is determined by system voltage, wire gauge, and total maximum wattage on the run.
- Suitable for wall or ceiling mount.

## HOUSING

- Housing is reinforced polycarbonate construction in white, gray or black finish.
- Corrosion-resistant enclosure with one piece, high-impact resistant, UV stabilized polycarbonate lens and molded gasket with stainless steel screws.
- Knockout's provided for conduit feed applications.

## **OPTIONS**

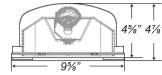
TP: Tamper-proof hardware helps discourage unauthorized access to the unit.

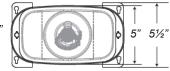


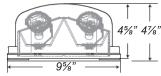
## **WARRANTY / LISTING**

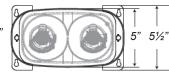
- Five year warranty.
- UL listed with approved Best Lighting Products.
- IP66 rated for Ingress protection.
- NEMA4X and NSF rated.
- Meets UL924, NFPA 101 Life Safety Code, NEC, OSHA, Local and State Codes.
- UL certified for use in food service operations.

## **DIMENSIONS**









Sample Part Number: INDRHLED161B

#### FIXTURE COMPATIBILITY CHART

Reference individual unit equipment specification sheets for remote load capacity availability.

| EZXTEU-RC*    | LEDCXTEU-RC*            | CXTEU-RC*     |  |
|---------------|-------------------------|---------------|--|
| CEU-RC        | CKXTEURC                | LEDR5HO*      |  |
| E-1-RC        | R-16HO*                 | RMR-16-65/125 |  |
| TFX-2         | DXR                     | CADXR         |  |
| NYDXR         | LEDCADXR                | LEDSDXR627    |  |
| RMLEDCXTE-RC* | RMCLPU-RC*              | INDEMR16      |  |
| CLPU-RC*      | R-5HO*                  | LEDTFX-2      |  |
| CAR           | CWLEZXTE-RC INDCWLEZXTE |               |  |

<sup>\*</sup> SDT versions of the fixtures are not compatible with the INDRHLED16 remote heads.

## **ORDERING INFORMATION**

|    | MODEL  | HEADS    | HOUSING COLOR |               | OPTIONS         |
|----|--------|----------|---------------|---------------|-----------------|
| WW | W.enfe | Single C | YB<br>G       | Black<br>Gray | TE Gamper-Proof |