





















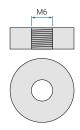




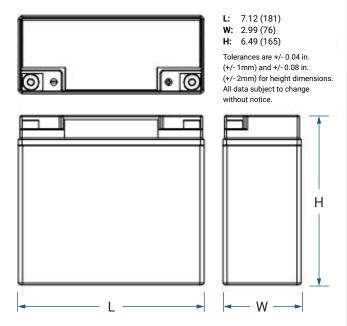
PSL-BTP-12200 12.8V 20.0 AH

Rechargeable Lithium Iron Phosphate Battery PSL BTP - LiFePO4 Bluetooth® Series

TERMINALS: (mm)



DIMENSIONS: inch (mm)



CORPORATE HEADQUARTERS (USA AND INTERNATIONAL EXCLUDING EMEA)

Power-Sonic Corporation

7550 Panasonic Way, San Diego, California 92154

T: +1 (619) 661 2020

F: +1 (619) 661 3650

E: customer-service@power-sonic.com

BATTERY FEATURES

- Compact and only 40% of the weight of comparable lead acid batteries
- Up to 10 times more cycles than lead acid batteries
- Faster charging and lower self-discharge
- Delivers twice the power of lead acid batteries, even high discharge rate, while maintaining high energy capacity
- Super safe chemistry reducing the risk of explosion or combustion due to high impact, over-charging or short circuit situation
- · Rugged impact resistant ABS case and cover flame retardant to UL94:V0
- Battery Management System (BMS) controls the parameters of the battery to provide optimum safety and performance
- BMS enhanced design balances the battery cells and protects against overcharging and discharging
- Bluetooth® communication capability for battery status through Power Sonic app

APPROVALS

Nominal Voltage

Power Sonic Chargers

- U.L recognized
- ISO9001:2015 Quality management systems

PERFORMANCE SPECIFICATIONS

Rated Capacity	20.0 AH
Cycle Life (@DOD100%)	≤2000 cycles
Approximate Weight	6.61 lbs. (3.0kg)
Internal Resistance at 50% SOC	≤50.0 milliohms
Max Charge Current	20A
Max Discharge Current	30A
Pulse Discharge Current	55A withstand 3s
Discharge Cut-Off Voltage	8.0V
Protection/Communication	BMS and Bluetooth®
Series & Parallel Connection	Up to 4 packs can be connected in parallel. CANNOT be connected in series
Operating Temperature Range Charge Discharge Recommended	32°F (0°C) to 113°F (45°C) -4°F (-20°C) to 140°F (60°C) 59°F (15°C) to 95°F (35°C)
Case	Flame Retardant ABS Plastic UL94:V-0
Self-Discharge Rate Residual Capacity Reversible Capacity	≤3%/month; ≤15%/year ≤1.5%/month; ≤8%/year

12.8 volts

To ensure safe and efficient operation always refer to the latest edition of our Technical Manual, as published on our website © 2019. Power-Sonic Corporation. All rights reserved. All trademarks are the property of their respective owners All data subject to change without notice. E&O.E

POWER-SONIC EUROPE LIMITED

(EMEA - EUROPE, MIDDLE EAST AND AFRICA)

E: salesEMEA@power-sonic.com

3 Buckingham Square,

Essex SS11 8YQ

Hurricane Way, Wickford,

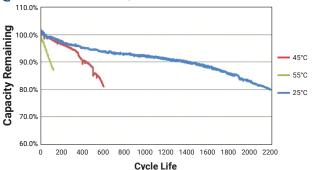
T: +44 (0)1268 560686

F: +44 (0)1268 560902

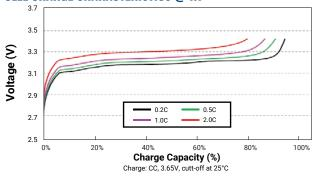
Contact us for information

on a suitable charger

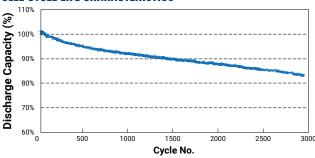
0.5C DISCHARGE CYCLE LIFE CURVE @ DIFFERENT TEMPERATURE



CELL CHARGE CHARACTERISTICS @ RT

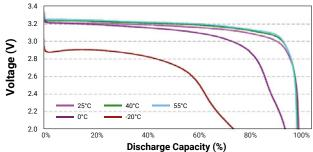


CELL CYCLE LIFE CHARACTERISTICS



Charge: CC-CV 1C (max) 3.65V, 1250mA, cutt-off at 25°C Discharge: CC 1C, 2.0V cutt-off at 25°C

CELL DISCHARGE CHARACTERISTICS (@ TEMPERATURE)



Charge: CC-CV 1C (max) 3.65V, 1250mA, cutt-off at 25°C

CORPORATE HEADQUARTERS (USA AND INTERNATIONAL EXCLUDING EMEA)

Power-Sonic Corporation

7550 Panasonic Way, San Diego, California 92154

T: +1 (619) 661 2020

F: +1 (619) 661 3650

E: customer-service@power-sonic.com

POWER-SONIC EUROPE LIMITED

(EMEA - EUROPE, MIDDLE EAST AND AFRICA)

3 Buckingham Square, Hurricane Way, Wickford,

Essex SS11 8YQ T: +44 (0)1268 560686

F: +44 (0)1268 560902

E: salesEMEA@power-sonic.com

PSL-BTP-12200 12.8V 20.0 AH

Rechargeable Lithium Iron Phosphate Battery
PSL BTP - LiFePO4 Bluetooth® Series

INTELLIGENT BATTERY MANAGEMENT SYSTEM

The PSL-BTP Series come with an intelligent battery management system which can monitor and optimize each cell during charge and discharge. This protects the battery from over-charge and over-discharge.

The BMS embeds smart balancing algorithms that control all the cells in the battery, making sure they are constantly at the same voltage level. The State of Charge (SoC) and State of Health (SoH) of each individual cell.

BUILT IN BLUETOOTH®

Monitor the State of Charge (SoC) and State of Health (SoH) of your battery from your phone or tablet.

APPLICATIONS

MedicalSolar

Wind

- Mobility
- Data Center
- Transport
- Sports & Recreation
- Utility

BMS TECHNICAL SPECIFICATIONS

Over-charge

Over-charge protection for each cell	3.80±0.03V
Over-charge release for each cell	3.60±0.05V
Over-charge release method	Under the release voltage

Over-discharge

Over-discharge protection for each cell	2.00±0.05V
Over-discharge release for each cell	2.30±0.05V
Over-discharge release method	Charging recovery

Over current

Discharge over current protection	55A - 65A
Protection delay time	100ms-200s
Over current release method	Release after load cutoff
D. H L	

Battery temperature

Battery over temperature Protection @65±5°C Release @60±5°C

FURTHER INFORMATION

Please refer to our website **www.power-sonic.com** for a complete range of useful downloads, such as product catalogs, material safety data sheets (MSDS), ISO certification, etc.