

CATALOG NUMBER	TYPE
PROJECT NAME	DATE

SPECIFICATIONS

FEATURES

- Architectural-grade edgelit exit designed for upscale applications
- Optional gold or silver plating
- · Choice of mounting: ceiling, wall, or end

CONSTRUCTION

- Rigid galvanized steel back box with a machined and hand crafted solid alloy trim
- CAD-24 caddy bars are included to ease installation in drop in ceilings
- Panel face is tempered glass or acrylic
- EXIT letters are 6" tall with 3/4" stroke; 100 ft viewing distance
- Custom signage is available (consult factory.)

LAMP

• AlInGaP LEDs with a rated life of 10+ years

ELECTRONICS

- Dual-voltage input capability: 120/277V
- Low-voltage disconnect
- AC indicator light with test switchBrownout protection

BATTERY

- EM option comes standard with nickel-cadmium battery
- Provides a minimum of 90 minutes of illumination upon loss of power

COMPLIANCE

 Meets or exceeds UL 924, NFPA 101, NEC and OSHA illumination standards

WARRANTY

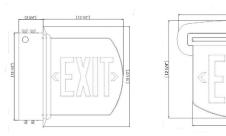
 5-year warranty on housing and electronics. Battery is prorated

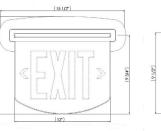
TIFF

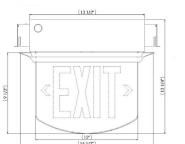
ARCHITECTURAL GRADE EDGELIT EXIT SIGN



DIMENSIONS

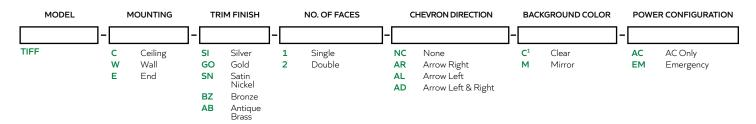






Material	Recessed Mounting	Battery	Code Compliance
Special Plated Alloy	Wall / Ceiling / End	Nickel Cadmium	UL 924

ORDERING GUIDE



Notes:

1. Single face only